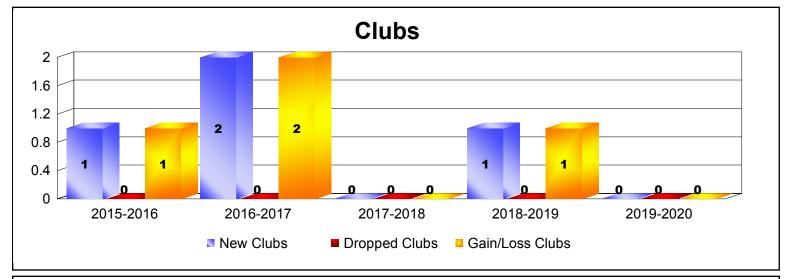
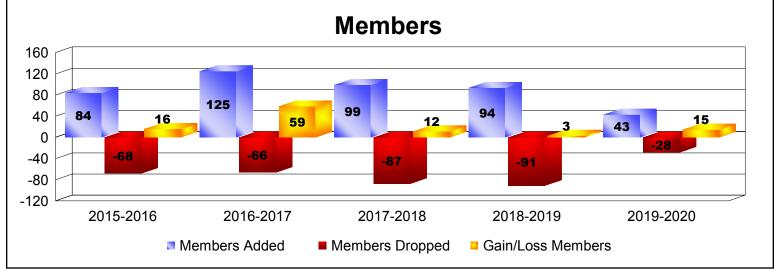
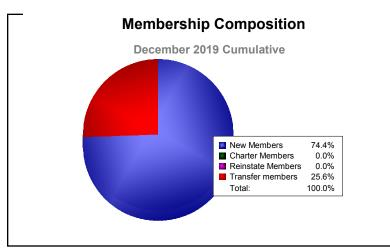
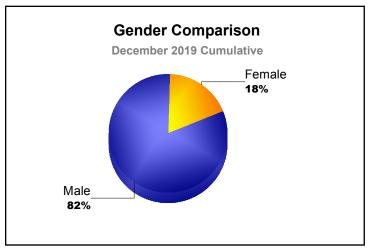
District 111SN As of December 2019 Cumulative

Year	New Clubs	Dropped Clubs	Gain/ Loss Clubs	New Members	Charter Members	Reinstate Members	Transfer Members	Total Member Added	Total Members Dropped	Gain/ Loss Members
2015-2016	1	0	1	54	24	0	6	84	-68	16
2016-2017	2	0	2	64	55	1	5	125	-66	59
2017-2018	0	0	0	87	3	0	9	99	-87	12
2018-2019	1	0	1	71	22	1	0	94	-91	3
2019-2020	0	0	0	32	0	0	11	43	-28	15
Average	1	0	1	62	21	0	6	89	-68	21









MBR0065 Page 1 of 1 1/6/2020 4:34:09AM